JOINT CARERS STRATEGY 2018 – 2021

Recognising, Valuing and Supporting Carers in Leicester, Leicestershire and Rutland



NHS East Leicestershire and Rutland Clinical Commissioning Group

Rutland County Council West Leicestershire Clinical Commissioning Group



Leicester City Clinical Commissioning Group

Contents

1.	Our Local Vision for Carers	3
2.	Who is the Strategy for?	4
3.	Impact of caring	5
4.	Relevant policy and legislation	8
5.	Profile of carers in LLR	9
6.	Current carer support	11
7.	What LLR Carers say	12
8.	Key priorities and associated actions	15
ſ	Priority 1. Carers are identified early and recognised	16
	Priority 2.Carers are valued and involved	
ſ	Priority 3. Carers Are Informed	17
I	Priority 4. Carer Friendly Communities	17
I	Priority 5. Carers have a life alongside caring	18
ſ	Priority 6. Carers and the impact of Technology Products and the living space	19
I	Priority 7. Carers can access the right support at the right time	20
I	Priority 8. Supporting young Carers	21
9.	Monitoring progress	22
10.	Conclusion	22
Ар	pendix 1 – Adult Social Care Outcomes Framework	23
Ар	pendix 2: Effect on carers Health	24
Ар	pendix 3: Carers ethnicity breakdown and Young carers statistics	25
Ар	pendix 4: Poppi data	26

1. Our Local Vision for Carers

This Carers Strategy has been developed in partnership with carers across Leicester, Leicestershire and Rutland (LLR) and with the support of a number of local voluntary sector organisations, Healthwatch and local health providers. The organisations signed up to this strategy have committed to work together to deliver our local vision for carers:

'Unpaid carers across Leicester City, Leicestershire and Rutland will be identified early, feel valued, respected and supported.

We will achieve this by working together across the many statutory and voluntary sector organisations in Leicester, Leicestershire & Rutland that come into contact with carers. These organisations will raise awareness of carers, involve carers in decision making processes and promote the benefits of early help across the area. Communities will be encouraged to support carers through awareness raising within existing community groups.

Carers will be supported effectively; they will receive accurate and relevant information, and staff will be well trained and knowledgeable about support that may prevent carers from reaching crisis. We will be clear about how carers can navigate the health and social care system and what support they can expect.

Carers will have the option to access relevant and suitable support at all points of contact, and where needed, will receive an appropriate assessment. The carers' experience will be considered during the assessment and review processes. Carers will be enabled to care safely, maintain their own physical and mental health and well-being and have a life outside of caring.'

The strategy recognises that, working alongside partners, much can be achieved in terms of better supporting carers through increased awareness, greater appreciation of the role, and simplification of systems and processes. Although funding in relation to carers is not directly addressed within this strategy, partners have committed to deliver change for the benefit of unpaid carers across Leicester, Leicestershire and Rutland.

2. Who is the Strategy for?

This strategy is aimed towards all unpaid carers who are caring for someone that lives in Leicester, Leicestershire and Rutland (LLR) including but not limited to:

- Working Carers
 - Multiple Carers
 Young Carers
- Older CarersParent/ Family Carers
 - Sandwich carers (those with caring responsibilities for different generations, such as children and parents)

It seeks to understand and respond to the issues related to caring that have been highlighted locally and inform carers how the partners signed up to this Strategy will work together to ensure the role of carers is recognised, valued and supported.

The Strategy also aims to highlight to a broad range of organisations, local communities and individuals the prevalence of caring, the significant impact it can have on carers lives, and what we can all do to support carers more effectively.

Who is a carer?

A carer is anyone who cares, unpaid, for a friend or family member who due to illness, disability, substance misuse or a mental health need cannot cope without their support.

A young carer is someone under 18 who cares, unpaid, for a friend or family member who due to illness, disability, substance misuse or a mental health need or an addiction cannot cope without their support. Carers are sometimes referred to as unpaid carers, or family carers.

It is recognised that individuals often do not relate to the term 'carer' and see the caring responsibilities they carry out as part of another relationship or role i.e. as a wife, daughter, friend etc. However for the purpose of this strategy all those providing unpaid additional support to individuals who could not cope without their support will be referred to as Carers.

3. Impact of caring

Over six and a half million people in the UK are carers.¹ Looking after a person that you care about is something that many of us want to do. Caring can be very rewarding, helping a person develop or relearn skills, or simply helping to make sure your loved one is as well supported as they can be.

Across LLR carers contribute around £2 billion worth of support every year² which has a significant positive impact on demand experienced across the health and social care sector. However carers can be affected physically by caring through the night, repeatedly lifting, poor diet and lack of sleep. Stress, tiredness and mental ill-health are common issues for carers. In addition, carers can often be juggling and adapting to many changes in circumstances such as, in the condition of the cared for person or the impact of a new diagnosis.

Carers often lead on arranging care provision for the person they care for, which can include communicating with a range of departments and services. Challenges that carers face include knowing which service or department to contact, which can be especially difficult when the individual they care for is transitioning through a change in service/ organisational boundaries. It is widely recognised that carer identification is an issue as carers either do not identify themselves as carers or have a reluctance to identify due to stigma, potential bullying or pressure from the cared for person not to disclose.

The home environment can have an influence on carer stress and their ability to continue in their role. The key issues that have been recognised nationally have included: Where to go for help, Housing lettings policies involving carers, Inheritance issues for carers living in rented property, equipment, adaptations, repairs and improvements, housing support and technology to help carers and families stay in the home, options for moving home, funding and affordability.³

Older Carers

• The 2011 Census (UK Census, 2011) revealed that there are over 1.8m carers aged 60 and over in England⁴.

"When the person we care for really struggles to do things works really hard and is then able to do something it can make us feel really happy." Local Carer

"We have grab rails and a slope put in has made life so much easier" Local Carer

¹ Carers UK Policy Briefing | August 2015 | Facts about carers

² VALUING CARERS 2015 The rising value of carers' support

³ Carers and housing: addressing their needs

⁴ Carers Trust Retirement on Hold Supporting Older Carers

Current data trends suggest that by 2035 there will be an increase of over 30% in the number of carers aged between 60-79, a 50% rise for carers aged 80-84 and carers over 85 will increase by 100%.⁵ (Appendix 5) Older adult carers may experience health issues themselves, and in some cases experience loss of strength and mobility, and tire more quickly.

Working Carers

- 3 million people in the UK juggle paid work with unpaid caring responsibilities⁶. Caring can affect the type of work which carers are able to take on, aiming to find local, flexible work which can fit around caring.
- Research⁷ has indicated that over 2.3 million people have given up work at some point to care for loved ones and nearly 3 million have reduced working hours.

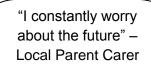
Parent/ Family Carers

- One in three parents report that their child outliving them and not being able to care for themselves, or oversee their professional care, are their biggest concerns.⁸
- (78%) of those providing care to a child with a disability said they have suffered mental ill health such as stress or depression as a result of caring.⁹
- Over 1,500 parents with disabled children took part in a 2014 online survey for Scope. Two thirds (69%) of respondents had problems accessing the local services for their children, with eight in ten parents admitting to feeling frustrated (80%), stressed (78%) or exhausted (70%) as a result.¹⁰

Multiple/Sandwich Carers

- Most carers (76%) care for one person, although 18% care for two, 4% for three and 2% care for four or more people¹¹. Sandwich carers find themselves caring for both younger and older generations.
- Carers with multiple caring roles report feeling exhausted and sometimes guilty that they have insufficient time to devote to their children or other close relatives in need of support.

"We need flexibility and understanding in the workforce" Local Carer



⁵ www.poppi.org.uk version 10.0

⁶ EFC Briefing | Jan 2015 | The business case for supporting working carers

⁷ Carers UK and YouGov (2013) as part of Caring & Family Finances Inquiry UK Report (2014) Carers UK

⁸ "Who will care after I'm gone?" An insight into the pressures facing parents of people with learning disabilities Fitzroy transforming lives

⁹ CUK- State of Caring 2017

¹⁰ https://www.scope.org.uk/media/press-releases/sept-2014/parents-disabled-children-battle-support

¹¹ CUK- State of Caring 2017

Young Carers

- Data from the 2011 Census, reveals that **166,363 children in England are caring for their parents, siblings and family members**, an increase of 20% since 2001.
- A quarter of young carers in the UK said they were bullied at school because of their caring role (Carers Trust, 2013).
- One in 12 young carers is caring for more than 15 hours per week. Around one in 20 misses school because of their caring responsibilities.¹²
- Young adult carers aged between 16 and 18 years are twice as likely not to be in education, employment, or training (NEET)¹³

Top worries about becoming a carer are being able to cope financially e.g. afford the care services or equipment and home adaptations required (46%) and coping with the stress of caring (43%).¹⁴ Although finances are cited as a concern many carers do not claim benefits that they are entitled to, £1.1 billion of Carer's Allowance goes unclaimed every year in the UK¹⁵.

The 2016 national GP patient survey found that 3 in 5 carers have a long term health condition, this compares with half of non-carers. This pattern is even more pronounced for younger adults providing care – 40% of carers aged 18-24 have a long term health condition compared with 29% of non-carers in the same age group. ¹⁶ Carers report 'feeling tired' and experiencing 'disturbed sleep' as a result of their caring role, only 10% of carers have no effect on health as a result of their caring role (Appendix 2).

When a person becomes a carer they give up many of the opportunities that non-carers take for granted. Carers' can find their caring role limits the opportunities they have for a life outside their caring role. It is important we recognise the impact of caring in order to support carers to allow them to maintain caring relationships, and enjoy good mental and physical health.

"Feeling that we can't rest because we are on call to look after the person we care for all of the time can make us tired and unhappy." Local Carer

"They might be scared to admit it in case they get bullied. Social workers and schools should help them understand they are a young carer." Local Young Carer

¹² Hidden from view: The experiences of young carers in England

¹³ Supporting Young Carers in School: An Introduction for Primary and Secondary School Staff

¹⁴ Research summary for Carers Week 2017

¹⁵ Need to know | Transitions in and out of caring: the information challenge

¹⁶ CUK- State of Caring 2017

4. Relevant policy and legislation

Although much has been achieved in relation to the previous Leicester, Leicestershire and Rutland Strategy (2012 – 2015), there have been significant changes in government policy, including the creation of Clinical Commissioning Groups, the Care Act 2014 and the Children and Families act 2014. Whilst the new National Strategy is expected soon, a new local strategy is necessary to reflect on these changes and to ensure new local priorities can be identified and addressed that are fit for now and the future.

Care Act 2014

The Care Act 2014 came into effect from April 2015 and replaced most previous law regarding carers and people being cared for. Under the Care Act, local authorities have new functions. The Act gives local authorities a responsibility to assess a carer's needs for support, where the carer appears to have such needs. Local authorities must consider the impact of the caring role on the health and wellbeing of carers. If the impact is significant then the eligibility criteria are likely to be met. Local authorities should work with other partners, like the NHS, to think about what types of service local people may need now and in the future.

The Care Act 2014 also places a duty on local authorities to conduct transition assessments for children, children's carers and young carers where there is a likely need for care and support after the child in question turns 18. The assessment should also support the young people and their families to plan for the future, by providing them with information about what they can expect.

The Children and Families Act 2014

The Act gives young carers more rights to ask for help. Councils must check what help any young carer needs as soon as they know they might need help, or if the young carer asks them to. In the past, young carers always had to ask first if they wanted their council to check what help they needed. Local authorities, carrying out a young carer's needs assessment must consider the extent to which the young carer is participating in or wishes to participate in education, training or recreation or employment.

The Act also says that councils must assess whether a parent carer within their area has needs for support and, if so, what those needs are. This check is called a 'Parent Carer's Needs Assessment'. In the past, parents always had to ask first if they wanted their council to check what help they needed to look after a disabled child.

NHS England's Commitment for Carers

The Department of Health set out in its mandate to NHS England 'that the NHS becomes dramatically better at involving carers as well as patients in its care'. In May 2014 they published NHS England's Commitment for Carers, based on consultation with carers. Based on the emerging themes NHS England has developed 37 commitments around eight priorities, which include raising the profile of carers, education, training and information, person centred well co-ordinated care and partnership working.

Care Act 2014 - http://www.legislation.gov.uk/ukpga/2014/23/contents

The Children and Families Act 2014 - http://www.legislation.gov.uk/ukpga/2014/6/contents/enacted https://www.england.nhs.uk/wp-content/uploads/2014/05/commitment-to-carers-may14.pdf https://www.england.nhs.uk/wp-content/uploads/2014/05/comm-carers.pdf

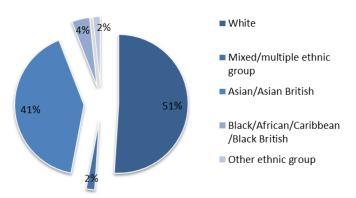
5. Profile of carers in LLR

Census data tells us that there are over 105,000 carers across Leicester Leicestershire and Rutland. Nearly 2000 of the 105,000 (2%) LLR carers are aged between 0-15 years, and worryingly 203 of these young carers provide 50 or more hours of unpaid care per week (Appendix 3). Overall, 67% of carers provide care for 1-19hrs a week. 57% of LLR carers are female, the highest provision of care for both sexes is provided by those aged 25-64.



Across Leicestershire over 90% of carers are from a white ethnic background and in Rutland it is 99%, however in Leicester City this figure is just over 50% with the remaining majority of carers coming from an Asian/Asian British background.





A further source to help us understand the local carer population is the number of people in the area claiming carers' allowance.

	Carers in receipt of Carer's Allowance	Total value of Carer's Allowance received (p/a) (£)	Total estimated number eligible	Total estimated value of benefit eligibility (p/a) (£)	Total estimated number of carers missing out	Total estimated value of unclaimed benefit (p/a) (£)
Leicester	4,750	14,758,250	7,308	22,705,000	2,558	7,946,750
Leicestershire	4,990	15,503,930	7,677	23,852,200	2,687	8,348,270
Rutland	180	559,260	277	860,400	97	301,140

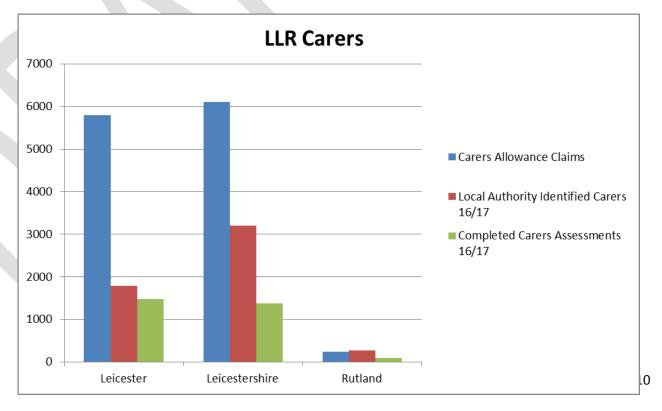
Source: Carers UK (2013)

There are a variety of reasons people do not claim carers allowance – not identifying as a carer can be an issue alongside not having appropriate information or advice regarding the claim process and general benefit entitlements.

Local figures are in line with national claim rates with an average of 35% of carers missing out on claiming carers' allowance.

Although a higher proportion of carers are identified on Leicestershire systems, a smaller proportion are accessing carers assessments in comparison to Leicester City.

When compared to the number of carers receiving carers allowance locally it is clear that a high proportion are not known to their Local Authority.



The Adult Social Care Outcomes Framework (ASCOF) uses data from a number of national sources including the Survey of Adult Carers in England (SACE) to measure how well care and support services achieve the outcomes that matter most to people. These measures are used by Leicester, Leicestershire and Rutland to monitor performance across the LLR.

As illustrated in Appendix 1, responses are varied across Leicester, Leicestershire and Rutland. Overall satisfaction with social services is high in Rutland in addition to the high proportion who feel they have been included and consulted in discussions about the person they care for. All areas have seen a small increase in the proportion who find it easy to find information about services, however less than a third of carers across LLR felt they had as much social contact as they would like. Results are static for Leicester and Leicestershire however this is a significant reduction for Rutland who reported 46% in 2014/15. Leicester City and Rutland have improved the proportion of carers who have been included or consulted about the person they care for however Leicestershire have a clear drop. This highlights opportunities to learn from local best practice, but also evidences a need to improve local carer experience as a whole.

Every two years local authorities conduct a postal survey of unpaid carers, The Survey of Adult Carers in England (SACE). The survey asks questions about quality of life and the impact that the services they receive have on their quality of life. In October 2016 surveys were sent to a selection of 1812 carers, 771 responses were received. Responses from these surveys feed into the ASCOF scores.

6. Current carer support

A number of carer support services are commissioned across LLR including support groups, support to complete a carers assessment form and websites full of useful information and advice for carers including information on local services. Through an assessment process carers may also receive a personal budget, and councils can provide respite to give carers a break from caring (including breaks for parent carers).

In addition to the services common across LLR Leicestershire County Council also commissions online forums where carers can meet other local carers and a telephone befriending service specifically for carers. Rutland County Council has dedicated adult social care carer's workers who specifically carry out carers assessments, and funds fortnightly carers support and drop in sessions for carers and parent carers.

LLR Clinical Commissioning Groups have implemented carers charters and promote carer support throughout services and in partnership with local authorities. There are a number of hospital social work teams aiming to bridge the gap between health and social care services to provide a fluid service. Rutland operates a fully integrated service where therapists and health professionals are also able to carry out carers assessments.

Across LLR with the contracted provider for young carers there have been a range of approaches including but not limited to awareness raising talks and presentations, media work; stands and stalls at events. This provider undertakes young carers statutory assessments and is implementing a family based support plan, to include as required: service co-ordination, one to one support, advocacy, support with education, employment and training, grants, inclusion work, access to holidays, ID card, signposting and referral to other agencies, under 12's group work, decorating and garden challenges.

Throughout 2016/17 work was undertaken to raise the profile of young carers across Leicestershire the aim of this work was to build carer friendly communities, promote the issues young carers face, support recognition of the signs of young caring, and strengthen the shared responsibility between services and the resources available to support young carers.

The education system was targeted from primary level right up to university and each educational establishment visited was asked to have a 'named' member of staff (to be known as 'Young Carers Champion') who proactively promotes the young carers agenda, thus increasing the likelihood of young carers being identified. This has created a network of Young Carer Champions.

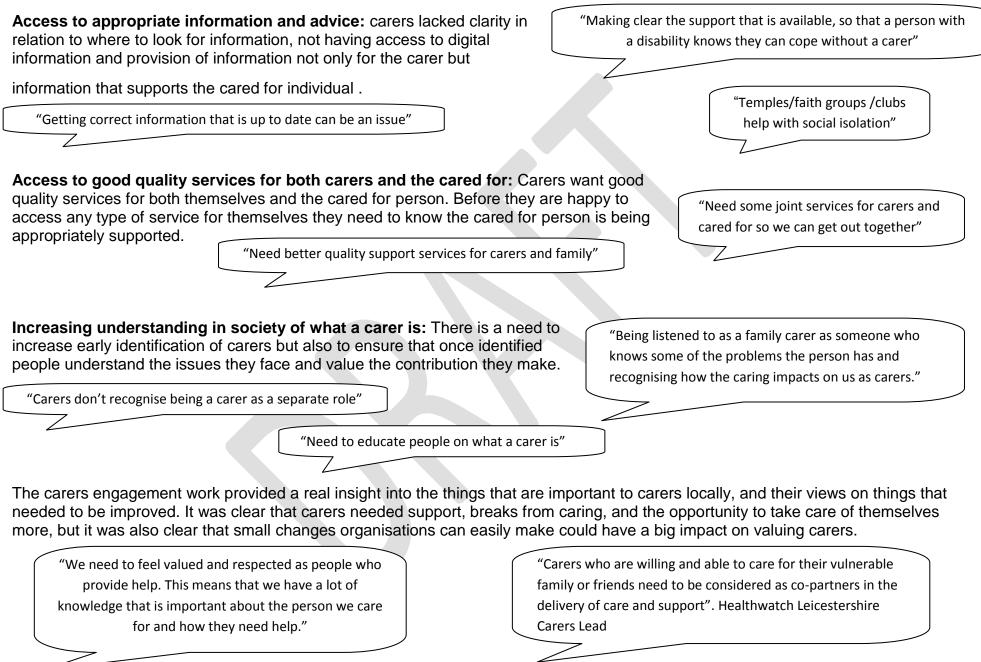
7. What LLR Carers say

The challenges a carer faces will be dependent on numerous factors and are individual to that carer. In order to attain a richer insight into the experiences of local carers, a range of engagement approaches were adopted in addition to analysis of survey and performance data already available.

Events were held over the summer of 2017 to ensure carer experiences and views were captured from a diverse range of carers within different caring roles and at varying stages of their caring journey. Fifteen workshops and focus groups were conducted. Numerous questionnaires and an online survey also ensured carers were given the opportunity to have their voice heard.

Through these events and further focus groups, workshops and questionnaires, over 300 carers have shared their views and experiences based around issues that we know are important to carers, such as recognition, identification, health and wellbeing, having a life outside of caring and supportive communities.

The carers were from a range of backgrounds: including parent carers, carers of different ethnic origins, young carers, older carers and working carers. Contributions were received through numerous partners, including, Leicestershire District Councils, Healthwatch, and from a number of local voluntary sector organisations. Outcomes were captured, coded and themed, in order for the most common experiences, concerns and potential solutions to be drawn from the variety of sources. In brief, key areas highlighted include:



In addition to the engagement activity, a focussed research activity has been undertaken specifically considering issues faced by 30 women carers between the ages of 45-65 (the group that provides the highest amount of unpaid care) findings from the research were in line with the findings from engagement activity undertaken.

Alongside wishing for more help in their caring role, family background and values, culture and religion played a part as to why these women were caring. Asian and Asian British participants of the study described cultural and moral expectations from local communities that they provided the care required themselves and reported they would feel ashamed if they paid someone else to do it¹⁷.

The research confirmed that those in caring roles who work will reduce or compress their working hours to accommodate their caring duties, some participants reported staying longer than they would have liked to have done in their existing roles because of their working pattern and ability to manage their caring alongside employment.

However there were examples where the caring role had prompted what they termed as positive changes in their working lives, including limiting the number of hours worked per week but at the same time progressing their career development.

"... I've spoken to people in the past who are carers who are wanting to go back to work and they don't see that they have any skills... "hang on a minute, you run a house, you liaise over 4 kids and after school clubs and you do this, that and the other. You know you've got huge organisational skills.... it's having that wherewithal to think 'well actually what I did now converts to x, y and z'....Because there is a huge skill set in caring,

-Research participant

Recommendations from the research paper include that organisations and carer services manage diversity and not equality – personalising support and opportunities as although they may be perceived to be in similar situations what support is needed may be different for individuals. Organisations should have clear and concise polices to support working carers that are not open to interpretation. They should, offer guidance and coaching to managers and opportunities for carers and that women are encouraged to discuss personal development in their careers, should they wish to, utilising skills developed while caring. Additionally, carers should be supported gin the development of further skills required for caring.

¹⁷ Oldridge L (forthcoming), Care(e)rs: An examination of the care and career experiences of mid-life women who combine formal employment and informal caring of a dependent adult, To be submitted as a PhD Thesis 2017, De Montfort University, UK

8. Key priorities and associated actions

Partners across LLR have drawn together national guidance, local data, the key themes from the engagement activity undertaken, and considered the local carers offer to determine key areas of development and improvement during the lifetime of this strategy. They are illustrated as key priorities, and for each priority high level partnership actions have been determined.

More detailed action plans incorporating individual organisational actions will be developed during the consultation phase of this strategy.

		_					
		L	LR's commitment	to support a care	er's journey		
1 Carer Identification	2 Carers are valued and involved	3 Carers Are Informed	4 Carer Friendly Communities	5 Carers have a life alongside caring	6 Carers and the impact of Technology Products and the living space	7 Carers can access the right support at the right time	8 Supporting young Carers
Raising staff awareness across partner organisations Proactive communications to the wider public	Recognition of carers at all parts of the pathway Involvement of carers in service changes and new initiatives	Awareness raising and targeted training for frontline staff. Improving access to Information and Advice	Partne Embedding carer awareness Support the development of local initiatives	rship response Promoting carers within our organisations and other employers Support carers through flexible policies Benefits advice Flexible and responsive carer respite	Involving carers in housing related assessments, understanding carers perspectives Simplifying processes and ensuring information is consistent	More effective partnership working Supporting carers to develop skills Support offer that is flexible and appropriate to needs	Focus on whole family Awareness raising and earl identification Transitioning to adult services

What we found	What we will do
Carer identification was a key theme. Services that work with carers reported a difficulty in getting carers to recognise themselves as carers. Carers described not accessing support until they reached crisis point as they had not recognised	 The partnership will increase awareness of unpaid carers to the general public. Promoting identification of carers through pharmacies, housing representatives and other frontline workers LLR Clinical Commissioning Groups will include information on carers and increase carer awareness in practice staff inductions. They will aim to increase the number of carers identified on GP
themselves as carers before that point. How will we know if it's worked?	practice registers.

Increase in the uptake of carers assessments

Priority 2.Carers are valued and involved - Caring today and in the future

What we found	What we will do
Carers do not feel supported, valued or empowered in their caring role, often not being kept informed, or not seen as a key partner in care.	 The partnership will work to develop a joined up approach to carer involvement across the health and social care pathway, with an initial focus on preventing admissions and supporting discharges from hospital. We will ensure carer perspectives are recognised in future commissioning activity across LLR We will share training tools that support carer awareness and involvement
How will we know if it has worked	
 Increased satisfaction level from carers within t Increase in carers known/ receiving assessment 	

Priority 3. Carers Are Informed - Carers receive easily accessible, appropriate information, advice and signposting

What we found	What we will do
There was recognition through engagement that information about carer issues was difficult to find and carers needed to actively seek out support and information rather than it being offered.	 We will strive to develop an integrated, partnership approach to information and advice across organisations, teams and resources All Partners will raise awareness of the local carers offer
How will we know if it has worked	

- Increase in carers identified and assessed
- Increase in access to carer support groups

Priority 4. Carer Friendly Communities

What we found	What we will do
Feedback included carers wanting services and support available "in smaller pockets within localities as access to services is often difficult due to the obscure shape of the localities". Other feedback from carers included "help should be offered rather than having to ask for it" Those in minority or geographically isolated groups need support too.	 The partnership will work with local communities' to aid early identification of carers and promotion of carer awareness. They will specifically target communities and groups that don't traditionally identify themselves as carers or who may struggle to access support. This will include working alongside broader partners, such as district councils, educational services, parish councils and across the voluntary sector. A key theme will be planning for the future and preventing crisis. The partnership will encourage/ support growth of new carer support groups in localities and hard to reach communities.
How will we know if this has worked	
 Local community groups being accessed Increase in carers identified and assessed, and 	increase in carer quality of life

arers feel their caring role is not valued at work and	
exibility was a key factor in the ability to continue to ork	 The partnership will work with local employers to raise awareness of carers in employment – cascading supporting policies and procedures
arers cite financial worries as one of their biggest oncerns.	 Partners will improve support to the carers we employ through flexible policies
arers highlighted that they often neglect their own ealth and wellbeing arers also felt respite was essential to enable to them to continue within their caring role.	 Partners will ensure there is flexible and responsive respite provision to enable carers to have a break, including short beaks to families with a child with Special Educational Needs and Disability. The partnership will work to ensure that carers are encouraged to
J	take up screening invitations, NHS Healthchecks and flu vaccinations, where relevant.
ow will we know if it has worked?	

What we found	What we will do
The home environment plays a key part in enabling a carer to undertake their caring role. A carers perspective should be considered throughout relevant assessment processes. Although most workers would consult carers and some positive feedback was received the approach was not consistent. It was also found across LLR local authorities do not hold enough information on carers and their tenure status. Some Leicestershire carers found equipment often took a long time to be acquired due to the longevity and inconsistency in processes followed, having a real impact on their ability to care.	 The partnership will work to ensure carers are recognised, considered and where possible involved in housing, equipment or adaptations processes. All organisations will support carer awareness within housing departments. LLR aim to gather more information on carers and tenure status to better determine the effects of housing on the caring role
How will we know if it has worked	
 Carer involvement during the initial assessment Guidance across all districts giving the same advice More information and better understanding of the restance 	e elationship between carers and housing tenure status
requesting an assessment. An Occupational Therapist visited made a referral to the locality housing team and the stair lift wa	r and made the initial call to Leicestershire County Council in September 2011 the cared for in January 2012 to carry out an assessment and in February 2012 as fitted in May 2012. This meant that the family waited eight months for a stair lift. caused by the amount of time the referral took to be transferred to the district

Priority 7. Carers can access the right support	at the right time - Services and Systems that work for carers
What we found	What we will do
Carers wanted to receive support that recognised their individual circumstances, and sometimes needed support to navigate through the system. Throughout all engagement work carers felt access to services was challenging due to lack of integration (with the exception of many carers based in Rutland) and felt the services they received were often disjointed due to interdepartmental transfers or change in funding streams. Some carers felt confused about which organisation is responsible for what, and felt health and social care should work better together.	 The LLR partnership will consider carers in the development of integration projects and work to join up/ align commissioning practices to avoid duplication/ lack of alignment. The partnership will work to ensure that carers are encouraged to take up screening invitations, NHS Healthchecks and flu vaccinations, where relevant. LLR- training for use of equipment for changes in housing – direct one to one training through OT in Rutland and Leicestershire
How will we know if it has worked	
 Improvements in carer quality of life and satisfa 	ction with social services.

Young carers identified the need for services to be more integrated. This is particularly significant at the point of transition from children's to adult services. Young Carers often miss education due to their caring responsibilities this can impact on them when t comes to employment. Young carers identified the need to be 'young people' rather than in the carer role all the time, leading to the	 The partnership will work together to maximise the identification of young carers by working with schools to raise awareness across the area. We will focus on the transition from children's to adults' services using the whole family approach to ensure a smooth handover, and work with employers and young carers to support them into
need for 'time off' or respite time.	further/higher education or employment.
How will we know it has worked	
Evaluation of the assessments showing improved or	outcomes and a reduction in needs
	ent academically leading to greater potential to access employment ttings leading to an increase in referrals for assessments and/or group

Group work outcomes will show positive impact reducing the need for support services involvement with families

9. Monitoring progress

As part of the Sustainability and Transformation Plan (STP) governance structure, the Carers Delivery Group have led on the development of this strategy and recognise the impact that positive carer support can have across all workstreams. The group will work alongside partners to ensure the carers perspective is considered and responded to.

During the consultation phase more detailed action plans will be developed to further capture both partnership and ensure all key activities, timescales and measures of impact are in place. These action plans will be overseen by the Carers Delivery Group which will report progress to the Home First Programme Board.

In order to ensure the involvement of carers in overseeing delivery of the strategy, a carers reference group will be created which will track progress against key milestones.

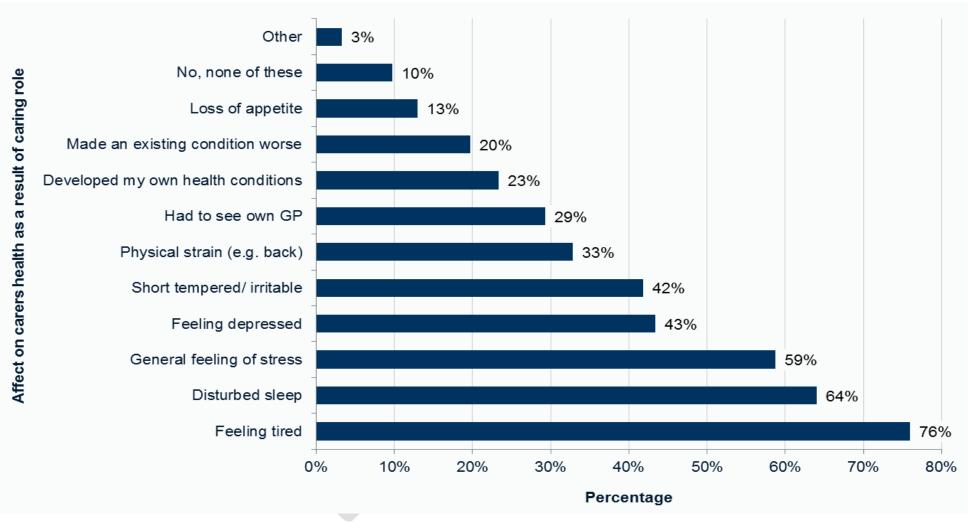
10. Conclusion

Whilst recognising the significant contribution that carers make across the health and social care economy, it is clear from our review of evidence and through significant engagement undertaken, that more can be done to recognise, value and support carers across Leicester, Leicestershire and Rutland.

This strategy recognises that improvements in carer support will not only contribute to improved health and wellbeing for those with caring responsibilities, but will also help the local health and social care economy rise to the challenges of a changing local population.

	Measure	2012-13		2014-15	2016-17
1D	Carer reported Quality of Life	NATIONAL	8.1	7.9	
		LCC	7.9	7.4	7.5
		CITY	7.1	7.2	7.2
		RUTLAND	9.0	8.4	7.9
11 (2)	% of carers who felt they had as much social contact as they would like	NATIONAL	N/A	38.5 %	
		LCC	N/A	32.5%	31.4%
		CITY	N/A	31.9%	31.0%
		RUTLAND	N/A	46%	31.1%
3В	Overall satisfaction of carers with social services	NATIONAL	42.7	41.2 %	
		LCC	43.3%	41.2%	31.2%
		CITY	37.9	37.7%	43.5%
		RUTLAND	62.4	55.8%	62.1%
3C	The proportion of carers who report that they have been included or consulted in discussions about the person they care for	NATIONAL	72.9	72.3 %	
		LCC	75.6%	72.5%	68.5%
		CITY	63.5	68.5%	70.7%
		RUTLAND	92.6	76.7%	84.6%
3D (2)	The proportion of carers who find it easy to find information about services	NATIONAL	71.4	65.5 %	
		LCC	65.5%	58.4%	63.5%
		CITY	52.5	55.5%	57.3%
		RUTLAND	78.0	76.8	79.5%

Appendix 2: Effect on carers Health





Appendix 3: Carers ethnicity breakdown and Young carers statistics Carers Ethnicity Rutland

